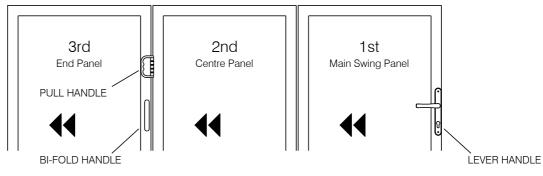
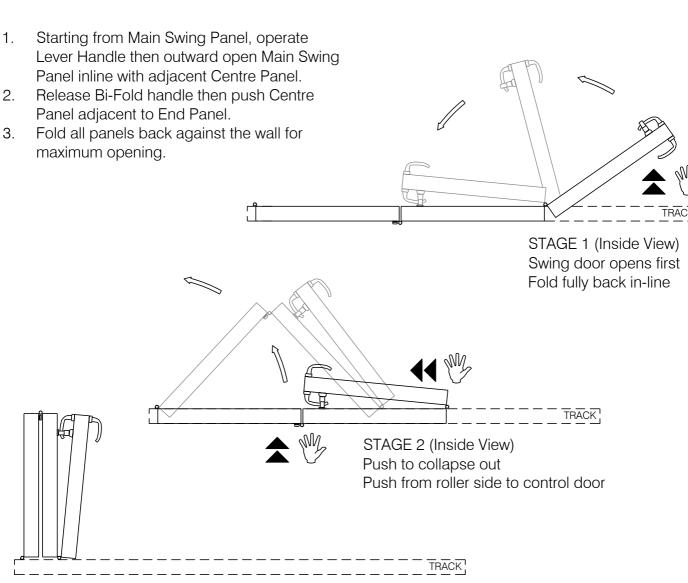
HOW TO OPERATE

LEFT HAND STACKING OUTWARD OPENING

IMPORTANT: REMOVE KEYS PRIOR TO FOLDING OPEN





STAGE 3 (Inside View) Fully open position

HOW TO CLOSE

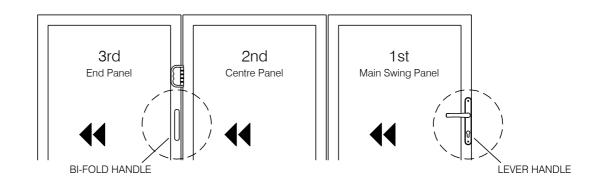
Reverse procedure from above.

- 1. Hold Main Swing Panel and Centre Panel and walk in direction of track.
- 2. Use Pull Handle attached to hinge above Bi-Fold handle to pull doors central to track before operating Bi-Fold handle.
- 3. Close and secure the main swing panel.

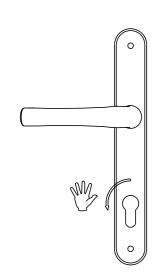
HOW TO OPERATE

LEFT HAND STACKING OUTWARD OPENING

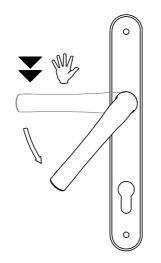
IMPORTANT: REMOVE KEYS PRIOR TO FOLDING OPEN



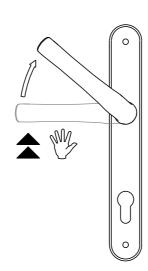
OPERATE THE LEVER HANDLE AS SHOWN



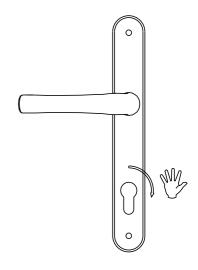
1. To Open Use key to release handle operation



2. To Open Rotate handle to retract locks and push door open



1. To Close
Pull door into frame
and rotate handle to
engage locks



2. To Close Use key to prevent handle operation

OPERATE THE BI-FOLD HANDLE AS SHOWN

